Different types of critical behavior in conservatively coupled Hénon maps

Dmitry V. Savin,^{1,*} Alexander P. Kuznetsov,^{1,2} Alexey V. Savin,¹ and Ulrike Feudel³

¹Department of Nonlinear Processes, Chernyshevsky Saratov State University, Astrakhanskaya Street 83, 410012, Saratov, Russia

²Kotel'nikov Institute of Radioengineering and Electronics of RAS, Saratov Branch, Zelenaya Street 38, 410019, Saratov, Russia

³Institute for Chemistry and Biology of the Marine Environment, Carl von Ossietzky University Oldenburg, Carl von Ossietzky Street 9-11,

D-26111, Oldenburg, Germany

(Received 30 August 2014; published 5 June 2015)

We study the dynamics of two conservatively coupled Hénon maps at different levels of dissipation. It is shown that the decrease of dissipation leads to changes in the structure of the parameter plane and the scenarios of transition to chaos compared to the case of infinitely strong dissipation. Particularly, the Feigenbaum line becomes divided into several fragments. Some of these fragments have critical points of different types, namely, of C and H type, as their terminal points. Also the mechanisms of formation of these Feigenbaum line ruptures are described.

DOI: 10.1103/PhysRevE.91.062905

PACS number(s): 05.45.Pq, 05.10.Cc, 02.30.Oz

I. INTRODUCTION

Nonlinear dynamical systems show a rich variety of different dynamical regimes, such as stationary points, periodic and quasiperiodic orbits, as well as chaotic motion, depending on the system parameters. Bifurcations related to transitions between these dynamical regimes when a system parameter is varied have been studied extensively during the last three decades (see, e.g., [1,2] and references therein). These studies include the well-known routes to chaos via period-doubling cascades, quasiperiodicity, and intermittency ([3–6] and references therein). One of the striking features of chaos is that chaotic parameter regions are interrupted by periodic motion of different periods appearing in periodic windows [7–9]. Such a close neighborhood of stable predictable motion on periodic orbits and irregular chaotic motion makes the system dynamics, particularly in real-world applications, rather complex, since already slight perturbations in parameters can shift the system from periodic to chaotic motion and vice versa. While these windows emerge in many applications in different disciplines of science (see Ref. [10] for examples from laser physics, atmospheric science, and chemistry), leading to quite intricate intertwined structures in parameter space, such windows are absent in systems possessing robust chaotic attractors, both hyperbolic ([11] and references therein) and pseudohyperbolic [12], particularly Lorenz-like [13–15]. The fine structure of periodic windows has been investigated for paradigmatic maps such as the two-parameter quadratic map [16] and the Hénon map [17,18]. In the two-dimensional parameter space such windows have a typical form which depends on the special type of organization of bifurcation lines for its main period. The two mostly common types are spring area and crossroad area structures [19–21] (periodic windows based on the crossroad area are often called shrimps [17,22]). Such structures in the parameter plane have been found in driven, parametrically excited, and impact oscillators [23-26], electrochemical oscillators [27], two-gene systems [28], lasers [29,30], population dynamical systems in ecology, as well as in paradigmatic models such

as the Rössler system [31]. These shrimp structures have been demonstrated to be observable in a hardware realization using electronic circuits [32].

Another important feature of chaotic dynamical systems is the existence of different types of critical behavior on the border of chaos. If the transition to chaos occurs via the cascade of period-doubling bifurcations, the scaling properties on the border of chaos are in general determined by the Feigenbaum scaling law [33,34]. Such a situation is typical for one-dimensional maps. When the phase space as well as the parameter space are high-dimensional, the transition to chaos via the Feigenbaum scenario is also a common situation, and the border of the chaotic region is formed by the Feigenbaum critical surface to which period-doubling bifurcations accumulate. This surface could be bounded by some other surfaces (or lines) with smaller dimension. It turns out that the structure of the parameter space in the vicinity of these borders of the Feigenbaum critical surface and the structure of the phase space on this border has scaling properties which differ from the Feigenbaum scaling law ([35] and references therein). In terms of the renormalization group analysis, such critical behavior is associated with saddle points of the generalized Feigenbaum-Cvitanović equation, and the number of its eigenvalues with modulus greater than 1 determines the codimension of the critical point [36]. It turns out that in many cases it is much simpler to observe these critical points with high codimension in unidirectionally or mutually coupled systems with period doublings ([35] and references therein).

The dynamics of nonlinear systems general depends not only on the nonlinearity but also on the level of dissipation. There are two main phenomena which characterize the system dynamics with the change of dissipation. First, while for strong dissipation the dynamics is characterized by only one attractor, the coexistence of a multitude of attractors for a given set of parameters is the norm for weakly dissipative systems [37]. As the conservative limit is approached, more and more coexisting attractors appear, as it has been shown for several model systems such as the standard map [37,38], the Hénon map [39,40], and in more realistic systems like a suspension bridge model [41] (see also the review in [42]). Second, of particular interest is the crossover from dissipative

^{*}Corresponding author: savin.dmitry.v@gmail.com

to conservative dynamics [43–45]. This crossover is related to different scaling relations, e.g., for the accumulation of period doublings at the transition to chaos.

Investigations on weakly dissipative systems are usually carried out for a low-dimensional map or a system of ordinary differential equations which is autonomous or periodically driven. The effect of changes of dissipation on coupled systems has been only rarely studied, and to our knowledge only the double kicked rotor has been analyzed to reveal the extremely high degree of multistability associated with complexly interwoven basins of attraction [42].

In this paper we try to relate different of the aforementioned aspects of dynamical systems. We study coupled systems, changing the dissipation level in order to reveal their different routes into chaos. In contrast to previous studies of the bifurcation scenarios in the two-parameter space spanned by nonlinearity and coupling, we focus on a coupling which is fixed and conservative, i.e., it does not contribute to an increase in dissipation. Instead we analyze the dynamics in the two-parameter space spanned by the two nonlinearity parameters of the two coupled systems following the approach developed in [46–48]. Each of the systems, when uncoupled, exhibits the period-doubling route to chaos. When coupled, period doublings still occur, but also the quasiperiodicity route to chaos is observed. Our main aim is to study the critical behavior associated with the line of Feigenbaum accumulation points in parameter space. Changing the level of dissipation, this Feigenbaum line ruptures and one finds several pieces of that line with different critical behavior at its ends. We show that this rupture occurs due to the movement of some periodic window in parameter space when the dissipation is varied. In fact, the rupture emerges as a result of a "collision" of this periodic window with the main periodic area possessing the transition to chaos via the continuous Feigenbaum line in parameter space. Further decrease of dissipation results in the appearance of another rupture of the Feigenbaum line caused by a sequence of Neimark-Sacker bifurcations for cycles from the period-doubling cascade.

The paper is organized as follows: In Sec. II we present the model system under investigation, an overview of the parameter plane evolution and details of the bifurcation structure of the parameter plane, and the critical behavior at the border of chaos. In Sec. III we analyze the mechanism of the rupture of the Feigenbaum line in more detail, and finally in Sec. IV we summarize the obtained results.

II. TWO CONSERVATIVELY COUPLED HÉNON MAPS

A. The model system

To study the dynamics in coupled dissipative systems, we focus on two coupled Hénon maps. Choosing these maps as the simplest paradigms for invertible maps has several advantages: (i) All results obtained should also occur when studying models represented by differential equations. (ii) The single Hénon map, first introduced in [49], is one of the most studied maps over many years and has been previously employed to investigate different aspects of critical behavior on the border of chaos. Though the map itself was constructed as a paradigmatic theoretical model, it has also been used to

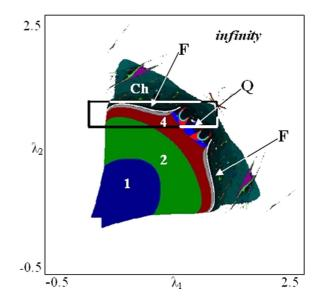


FIG. 1. (Color online) Structure of the parameter plane of Eq. (1) at $b = 0, \varepsilon = 0.4$. The white line F denotes the transition to chaos via the Feigenbaum scenario. Areas of different colors correspond to regions of the existence of cycles possessing certain periods (see numbers in the figure), Ch denotes the area with a chaotic dynamics corresponding to a positive larger Lyapunov exponent (chaotic regime), Q denotes the area in which the Lyapunov exponent is close to 0 (quasiperiodical regime), and in the white region the trajectories go to infinity. The sketch of the Feigenbaum line in the dark rectangle is shown in Fig. 4(a).

describe experimental results, particularly for the description of the critical behavior in the Rayleigh-Bénard experiment [50]. (iii) In the limit of infinite dissipation we obtain two coupled quadratic maps, which have also been widely studied. In mathematical terms our model system can be written as

$$x_{n+1} = \lambda_1 - x_n^2 - by_n + \varepsilon(x_n - u_n), \quad y_{n+1} = x_n,$$

$$u_{n+1} = \lambda_2 - u_n^2 - bv_n + \varepsilon(u_n - x_n), \quad v_{n+1} = u_n.$$
(1)

Here λ_1 and λ_2 are the forcing parameters, responsible for the emergence of the period-doubling cascade in the single Hénon map, and *b* is the damping parameter characterizing the level of dissipation. We use a linear diffusive coupling in the first variable with coupling strength ε . This coupling is quite convenient since it will not introduce any extra dissipation in the system. Hence, in this case it is quite simple to control the dissipation level, which is given by the Jacobian of the map $J = b^2$. In the limit b = 1 the system is conservative, while in the limit b = 0 the dissipation is infinite and Eq. (1) transforms into two coupled quadratic maps. This allows us to vary the dissipation continuously in the interval *b* [0,1], having well-defined limits on both ends of the interval.

B. Evolution of the parameter plane with decreasing dissipation

In the case of infinite dissipation Eq. (1) turns into the system of linearly coupled logistic maps. The dynamics of the latter is investigated rather well [46–48]. The structure of the (λ_1, λ_2) parameter plane in this case is shown in Fig. 1. It is known that besides the transition to chaos via the Feigenbaum period-doubling cascade, the transition to chaos

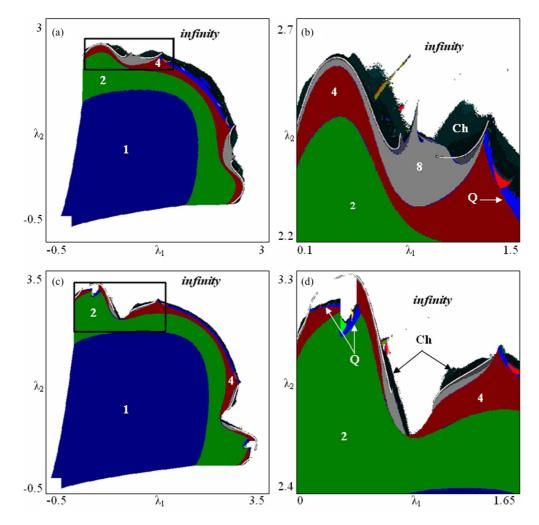


FIG. 2. (Color online) Structure of the parameter plane (a), (c) and its enlarged fragments (b), (d) of (3) at $\varepsilon = 0.4$; b = 0.5 (a), (b), b = 0.7 (c), (d). Color code and symbols as in Fig. 1, black rectangles in the left column are enlarged in the right one. Fragments of the Feigenbaum line F extending into the "infinity" region correspond to the attractor with a small basin of attraction which coexists with an attractor at infinity in the corresponding area of the parameter plane.

via quasiperiodicity can also be found in the region close to the diagonal of the parameter plane. Thereby, there exist two regions in the parameter plane with different scenarios of the transition to chaos (let us denote them as F and Q, respectively). On the border of these two regions the Feigenbaum line of the transition to chaos terminates in a codimension-2 critical point associated with the cycle of period 2 in the renormalization group equation [48]. Such a point is usually called a critical point of C type [36].

Let us now decrease the dissipation level by increasing the parameter *b* towards 1. The structure of the parameter plane at different *b* values is shown in Fig. 2. One can see that both F and Q regions change their structure with the decrease of dissipation. The quasiperiodicity area becomes much thinner but spreads into the region far from the diagonal of the parameter plane; in Figs. 2(b) and 2(d) the Neimark-Sacker (NS) bifurcation line, marking the border between the period-4 and quasiperiodicity areas, can be seen in the parameter region where λ_1 and λ_2 are sufficiently different. This situation contrasts to the case b = 0 where the quasiperiodicity region exists only near the diagonal [46–48], as in Fig. 1. The Feigenbaum line undergoes a rupture, and instead of one line

on each side of the diagonal we observe at b = 0.5 two pieces [Figs. 2(a) and 2(b)]. Right after the rupture, multistability with coexisting attractors appears, which can be seen in Fig. 2(b), where the right fragment of the Feigenbaum line continues into the area of the period-8 cycle, which means that in this region of parameter space the stable period-8 cycle coexists with the sequence of period doublings accumulating at the

TABLE I. Coordinates of the "fold-flip" points at the right end of the Feigenbaum line at b = 0.3.

Period	λ_1	λ_2
8	1.193 673 93	2.024 231 76
16	1.235 872 29	2.071 835 06
32	1.209 961 71	2.042 504 55
64	1.225 550 98	2.059 834 79
128	1.21947400	2.052 973 70
256	1.22371398	2.057 745 98
512	1.222 520 07	2.056 395 39
1024	1.223 355 67	2.057 340 09

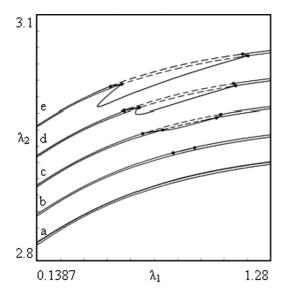


FIG. 3. Bifurcation lines of Eq. (1) at increasing values of b, illustrating the process of formation of the quasiperiodicity area. Points denote resonance 1:2 points, solid lines – lines of period-doubling (PD) (outside of a pair of resonance 1:2 points) and Neimark-Sacker bifurcations (inside of resonance 1:2 points), dashed lines – fragments of PD lines, corresponding to the unstable cycle. Each system (a)–(e) consists of two lines, bounding the stability region of cycle of periods 8 (low line) and 16 (upper line). Values of parameter b: (a) 0.60; (b) 0.61; (c) 0.62; (d) 0.63; and (e) 0.64. In case (a) both PD lines are still continuous, in case (b) the NS line exists only for the period-16 cycle, (c)–(e) line of Neimark-Sacker bifurcation exists for both cycles.

Feigenbaum line. The dynamics in between the two large pieces of Feigenbaum lines is even more involved, but this complicated structure is beyond the scope of this paper. With further increase of $b \ [b = 0.7 \text{ in Figs. 2(c) and 2(d)]}$, a second Q area arises far from the diagonal of the parameter plane, which causes an additional rupture of the Feigenbaum line

possessing now three pieces on each side of the diagonal. From these observations two questions arise:

(1) What does the bifurcation structure around the terminal points of the fragments of the Feigenbaum line look like?

(2) What is the mechanism of the rupture?

To answer these questions we study the bifurcation structure in more detail using the continuation software CONTENT [51] and investigate the critical behavior. It is worth mentioning here that the Feigenbaum lines shown in the figures are obtained as the limit of the subsequent period-doubling lines using the software CONTENT.

When the b value is rather small, the Feigenbaum line is still continuous. In this case period-doubling (PD) lines of consecutive periods from the period-doubling cascade terminate in "fold-flip" points in which one pair of multipliers has moduli less than 1 while the other two are equal to (-1, -1)+1) [2]. The coordinates of these points for the right end of the Feigenbaum line at b = 0.3 are shown in Table I. This sequence converges to a certain limit, which is the terminal point of the Feigenbaum line. A similar sequence could be observed for the second terminal point as well. Such sequences are known to have the critical points of C type as their limit [35]. We can conclude that at b = 0.3 the Feigenbaum line terminates in two C-type critical points, as in two coupled logistic maps at b = 0 [48]. With increasing b the first rupture occurs at 0.3218 < b < 0.3219, and at b = 0.5 [Figs. 2(a) and 2(b)] the Feigenbaum line is already divided into two fragments in each half of the symmetric parameter plane. The terminal points of the PD lines are again "fold-flip" points, and these sequences also converge to C-type critical points.

Further increase of *b* leads to the formation of a new Q area, which can be regarded as the formation of the second rupture of the Feigenbaum line, which occurs at 0.6 < b < 0.61. It emerges due to the appearance of NS bifurcation lines for all periodic orbits from the period-doubling cascade starting from the ones with higher periods: the NS bifurcation for period 2n appears at smaller value of parameter *b* than for period *n*. In some interval of parameter *b*, NS bifurcations appear for all cycles down to period 2. The Feigenbaum line, of course,

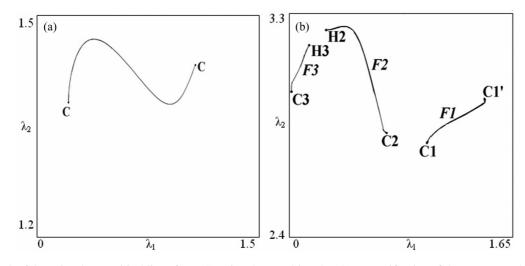


FIG. 4. Sketch of the Feigenbaum critical line of Eq. (1) at b = 0 (a) and b = 0.7 (b). [Magnification of the parameter plane parts marked with black rectangles in Figs. 1 and 2(c)]. F1, F2, F3 denote fragments of the Feigenbaum line, C, C1, C1', C2, C3, H2, H3 – critical points of C and H type, correspondingly.

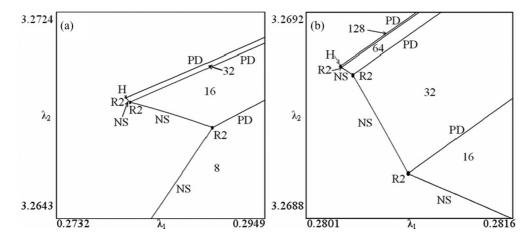


FIG. 5. Structure of bifurcation lines of Eq. (1) at b = 0.7. PD denotes period-doubling line, NS – line of Neimark-Sacker bifurcation, R2 – resonance 1:2 point, H – location of the critical point of H type. Numbers denote the period of the stable regime in the corresponding area.

ruptures at the lower border of this interval of *b*. This evolution of the bifurcation lines with the change of *b* is shown in Fig. 3.

Figure 4 represents the structure of the Feigenbaum line for larger b values [b = 0.7 in Fig. 4(b)] compared to the one for the coupled logistic maps at b = 0 [Fig. 4(a)]. We note that instead of critical points of C-type, critical points of another type denoted by H1 and H2 emerge on both ends of this rupture. Figure 5 represents the picture of PD and NS lines at the right border of the Q area at b = 0.7 [vicinity of the point H2 in Fig. 4(b)]. One finds that all period-doubling lines terminate at the resonance 1:2 points, i.e., points in which one pair of multipliers have modulus less than 1 while the other two are equal to (-1,-1) [2]. Such a sequence of points is typically the route to the critical point of Hamiltonian type, or H point [35,52]. The coordinates of these terminal points are presented in Table II. Again they accumulate to a certain limit, which we assume to be the critical point of H type. Using the corresponding scaling constant $\delta_H = 8.72...$ [53], we obtain the expected location of this point at $\lambda_1 = 0.280\,283\,808, \lambda_2 =$ 3.269 106 587 and calculate the multipliers of cycles of periods 32 and 64 in it. We obtain $\mu_1 = 2.06$ and $\mu_2 = 0.48$, which are rather close to the universal values $\mu_1 = 2.0574783...$ and $\mu_2 = 0.4860318...$ [35]. We conclude that the critical point of H-type appears here as a terminal point of the Feigenbaum line. The dynamics on the other side of the Q area is the same, so that there exists another critical point of H type.

It is worth mentioning that we observe a change of the type of NS bifurcation for different periodic orbits from the period-doubling cascade, e.g., it is supercritical for periods n

TABLE II. Coordinates of the resonance 1:2 points converging to the critical point of H type at b = 0.7 [H2 point in notations of Fig. 4(b)].

Period	λ_1	λ_2
16	0.280 808 95	3.268 918 02
32	0.280 380 63	3.269 091 24
64	0.280 292 62	3.269 104 45
128	0.280 284 97	3.269 106 34
256	0.280 283 94	3.269 106 56

and 4n while subcritical for periods 2n and 8n. The same behavior has been obtained in [52] for another system in a similar situation. Hence, it seems to be typical for the appearance of the H-type critical point in dissipative systems.

At both sides of the other rupture [left end of fragment F1 and right end of fragment F2 in Fig. 4(b)] the Feigenbaum line fragments terminate with C-type critical points, similar to the picture at smaller values of b. The coordinates of the "fold-flip" terminal points from the converging sequence illustrating this fact are presented in Table III.

Finally, we have three fragments of the Feigenbaum line which we call F1, F2, and F3, respectively, going from right to left [see Fig. 4(b)]. The F1 fragment terminates with critical points of C type at both ends, while F2 and F3 possess critical points of different types (C and H, respectively) at their two ends. This corresponds well with the conjecture about the possible terminal points of the Feigenbaum line which could be of C or H type in the general case [36].

III. FORMATION OF THE RUPTURE

So far we have identified the critical behavior in the vicinity of the terminal points of fragments of the Feigenbaum lines for different levels of dissipation. But this does not answer

TABLE III. Coordinates of the "fold-flip" points at the left end of the Feigenbaum line rupture at b = 0.7 [vicinity of C2 point in notations of Fig. 4(b)].

Period	λ_1	λ_2
8	0.701 900 94	2.818 546 45
16	0.702 444 60	2.814 386 24
32	0.708 273 90	2.808 315 58
64	0.707 596 08	2.809 008 26
128	0.708 476 10	2.808 021 03
256	0.708 173 22	2.808 357 90
512	0.708 365 62	2.808 142 28
1024	0.708 282 59	2.808 235 00
2048	0.708 330 27	2.808 181 67

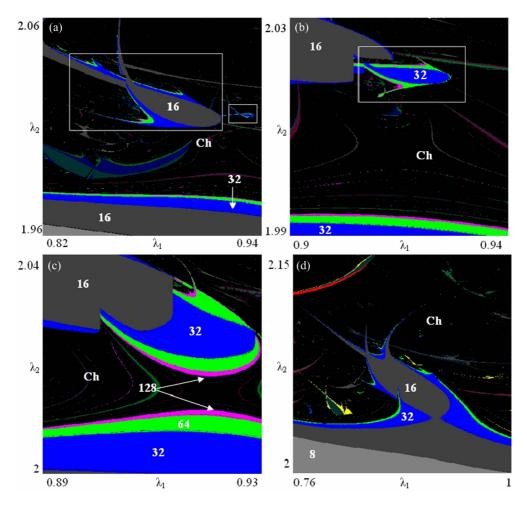


FIG. 6. (Color online) Fragments of the parameter plane illustrating the process of the formation of the Feigenbaum line rupture. $\varepsilon = 0.4$, *b* values: (a) 0.31, (b) 0.316, (c) 0.3215, and (d) 0.334. Color code as in Fig. 1. For better representation the period-32 window is shown fully, while from the period-16 window one part is cut out, since this part would overlay the period-32 window. Both attractors, period-16 and period-32, coexist and possess different basins of attraction.

the question how the first rupture of the Feigenbaum line is formed.

In order to reveal the mechanism of this rupture formation, we have computed a number of charts of dynamical regimes for different values of dissipation b. First we recall the important property of chaotic dynamics, that it is interspersed with periodic windows of different periods [7–9]. The skeletons of these regions of periodic dynamics within the chaotic region in the two-dimensional parameter space are the spring area and crossroad area structures [19–21]. When changing the dissipation parameter b, these periodic regions "move" through parameter space, i.e., they change their location as well as their size. It turns out that for a particular b value one of the periodic regions collides with the main periodic region and merges subsequently with it.

To illustrate this process we show several parts of the parameter plane at $\varepsilon = 0.4$ and different *b* values in Fig. 6. In Fig. 6(a) one can see the periodic window based on the spring area for the period-16 cycle together with the cascade of the periodic windows consisting of a series of spring areas for a cycle of period 32, 64 etc. which are highlighted here and further in Fig. 6(b) by white rectangles. Figures 6(b) and 6(c)

show the evolution of these periodic windows with increasing b, which results in a merging of the whole structure with the main periodic area [Fig. 6(d)].

It is necessary to recall here briefly the structure of a typical periodic window. Crossroad-area and spring-area structures based on the cycle of period *n* are formed by two fold lines for this cycle emanating from a cusp point [19-21]; hence one can find multistability and the parameter space becomes divided into two "multistability sheets," which means that in some region in the parameter space two attractors with different basins of attraction and independent dynamics coexist. On each of these multistability sheets there exists a period-doubling line. Since the periodic window usually consists of a cascade of such structures with periods n, 2n etc., at each level of this period-doubling cascade a new splitting of the parameter space into multistability sheets occurs, and finally at the border of chaos one obtains a very complicated fractal-like structure with an infinite number of Feigenbaum line fragments [35,54]. This complex hierarchical structure of bifurcation lines is located in small regions of the parameter space and is not at all related with the usual transition to chaos observed starting from the main periodic area. However, when the merging of

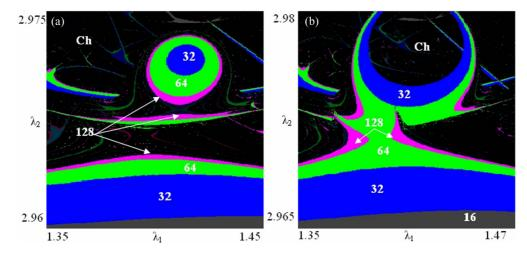


FIG. 7. (Color online) Fragments of the parameter plane illustrating the process of the formation of the Feigenbaum line rupture at $\varepsilon = 0.2$. *b* values: (a) 0.655 8 and (b) 0.657 5. Color code as in Fig. 1.

this periodic window with the main periodic area occurs, this complicated bifurcation structure affects also the transition to chaos from the main periodic area. Though the rupture of the Feigenbaum line has only been demonstrated for the coupling $\varepsilon = 0.4$, the described mechanism of rupture formation exists in a certain interval

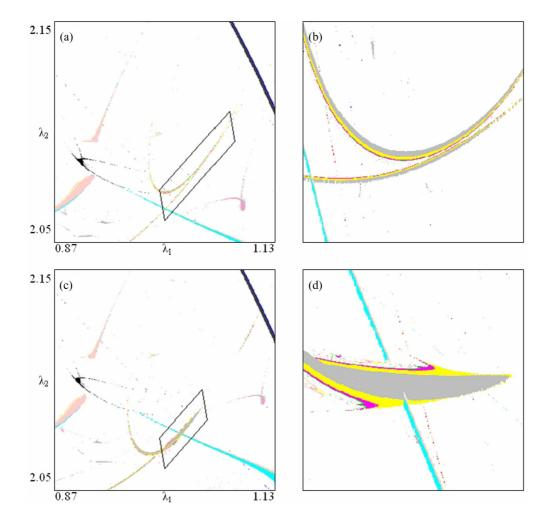


FIG. 8. (Color online) Fragments of the parameter plane illustrating the process of the collision of two periodic windows. Pictures in the right column are the enlargements of the black parallelograms from the left one. $\varepsilon = 0.37$, b values: (a), (b) 0.298, (c), (d) 0.304. Color code differs from used in Fig. 1: white – chaotic region, gray etc. – periodic windows, the main period of the concerning windows is 16.

of the coupling parameter ε . However, it is important to note that the definite shape of the periodic window involved in the process of rupture could vary. For example, for $\varepsilon = 0.2$ the described process occurs not with a spring area structure but with a "ring-shaped" periodic window (see Fig. 7). Additionally, varying ε and b one can find a transition from one type of periodic window to another. As an example we show the collision of this "ring-shaped" structure with another periodic window based on the crossroad area structure in Figs. 8(a) and 8(b), which results in the formation of two spring-area-based periodic windows [Figs. 8(c) and 8(d)]. This could be interpreted as an indicator for the existence of a highly complicated connection between different periodic windows in the four-dimensional parameter space.

IV. SUMMARY

In this paper we have studied two conservatively coupled Hénon maps with a special focus on the change in the transition to chaos as the strength of dissipation is varied. In the limit of infinitely strong dissipation the system turns into two coupled logistic maps. For this system it is known that in the region where subsystems are sufficiently nonidentical the transition to chaos appears via a period-doubling cascade accumulating at the Feigenbaum line, which marks the transition to chaos. As dissipation is lowered more complicated dynamics arises, which involves two ruptures of this Feigenbaum line. The first rupture yields two fragments which are terminated by critical points of C type. The second one, leading to the existence of three fragments of the Feigenbaum line, yields critical points of another type. This second rupture corresponds to the emergence of a region of quasiperiodic behavior in parameter space. The terminal points of the fragments of the Feigenbaum line facing the quasiperiodic parameter region are both of H type. This means that those two fragments possess critical points of different type on each of its ends related to different scaling properties. This seems to be the typical situation for maps characterized by more than one parameter according to theoretical reasoning made in Ref. [36], but our study demonstrates this phenomenon in numerical simulations.

Additionally we have demonstrated the mechanism of formation of the first rupture. Our study shows that the periodic windows, which are usually present in the chaotic parameter region, are moving with changing parameter values and approaching the main periodic area. Finally one such periodic window merges with the main periodic area, giving rise to the first rupture.

ACKNOWLEDGMENTS

First of all, we want to thank Dr. Igor R. Sataev for his useful advice and discussions concerning critical behavior. D.V.S. and A.V.S. would like to thank the Russian Foundation for Basic Research for financial support through Projects No. 12-02-31089 and No. 14-02-31067. D.V.S. would also like to thank the German Academic Exchange Service and the Direction of Development of the National Research University "Chernyshevsky Saratov State University" for financial support of his visits in Oldenburg and Ulrike Feudel's Complex Systems Group for their hospitality.

- J. Guckenheimer and P. Holmes, Nonlinear Oscillations, Dynamical Systems, and Bifurcations of Vector Fields, Applied Mathematical Sciences Vol. 42 (Springer, New York, 1983).
- [2] Y. A. Kuznetsov, *Elements of Applied Bifurcation Theory*, Applied Mathematical Sciences Vol. 112 (Springer, New York, 2004).
- [3] J. Argyris, G. Faust, and M. Haase, An Exploration of Chaos: An Introduction for Natural Scientists and Engineers, Texts on Computational Mechanics Vol. 7 (North-Holland, Amsterdam, 1994).
- [4] K. Alligood, T. Sauer, and J. Yorke, *Chaos: An Introduction to Dynamical Systems*, Textbook in Mathematical Sciences (Springer, Berlin, 1997).
- [5] E. Ott, *Chaos in Dynamical Systems* (Cambridge University Press, Cambridge, UK, 2002).
- [6] P. Manneville, *Instabilities, Chaos and Turbulence*, ICP Fluid Mechanics Vol. 1 (Imperial College Press, London, 2010).
- [7] J. Milnor and W. Thurston, in *Dynamical Systems*, edited by J. C. Alexander, Lecture Notes in Mathematics Vol. 1342 (Springer, Berlin, 1988), pp. 465–563.
- [8] J. Graczyk and G. Swiatek, Ann. Math. 146, 1 (1997).
- [9] M. D. Joglekar, E. Sander, and J. A. Yorke, J. Fixed Point Theory Appl. 8, 151 (2010).
- [10] C. Bonatto and J. A. C. Gallas, Phil. Trans. R. Soc. A 366, 505 (2008).

- [11] S. P. Kuznetsov, *Hyperbolic Chaos: A Physicist's View* (Springer, Berlin, 2012).
- [12] D. V. Turaev and L. P. Shilnikov, Sb. Math. 189, 291 (1998).
- [13] V. S. Afraimovich, V. V. Bykov, and L. P. Shilnikov, Sov. Phys. Dokl. 22, 253 (1977).
- [14] J. Guckenheimer and R. F. Williams, Publ. Math. IHES 50, 59 (1979).
- [15] S. V. Gonchenko, I. I. Ovsyannikov, C. Simó, and D. Turaev, Int. J. Bifurcation Chaos Appl. Sci. Eng. 15, 3493 (2005).
- [16] E. Barreto, B. R. Hunt, C. Grebogi, and J. A. Yorke, Phys. Rev. Lett. 78, 4561 (1997).
- [17] J. A. C. Gallas, Phys. Rev. Lett. 70, 2714 (1993).
- [18] E. N. Lorenz, Physica D 237, 1689 (2008).
- [19] J. P. Carcasses, C. Mira, M. Bosch, C. Simó, and J. C. Tatjer, Int. J. Bifurcation Chaos Appl. Sci. Eng. 1, 183 (1991).
- [20] C. Mira, J. P. Carcasses, M. Bosch, C. Simó, and J. C. Tatjer, Int. J. Bifurcation Chaos Appl. Sci. Eng. 1, 339 (1991).
- [21] C. Mira and J. P. Carcasses, Int. J. Bifurcation Chaos Appl. Sci. Eng. 1, 641 (1991).
- [22] R. Stoop, S. Martignoli, P. Benner, R. L. Stoop, and Y. Uwate, Int. J. Bifurcation Chaos Appl. Sci. Eng. 22, 1230032 (2012).
- [23] E. S. Medeiros, S. L. T. de Souza, R. O. Medrano-T, and I. L. Caldas, Chaos, Solitons Fractals 44, 982 (2011).
- [24] Y. Zhou, M. Thiel, M. C. Romano, J. Kurths, and Q. Bi, Int. J. Bifurcation Chaos Appl. Sci. Eng. 16, 3567 (2006).

- [25] E. S. Medeiros, S. L. T. de Souza, R. O. Medrano-T, and I. L. Caldas, Phys. Lett. A 374, 2628 (2010).
- [26] D. F. M. Oliveira, M. Robnik, and E. D. Leonel, Chaos 21, 043122 (2011).
- [27] M. A. Nascimento, J. A. C. Gallas, and H. Varela, Phys. Chem. Chem. Phys. 13, 441 (2011).
- [28] S. L. T. de Souza, A. A. Lima, I. L. Caldas, R. O. Medrano-T, and Z. O. Guimarães Filho, Phys. Lett. A 376, 1290 (2012).
- [29] J. A. C. Gallas, Appl. Phys. B: Lasers Opt. 60, S203 (1995).
- [30] C. Bonatto and J. A. C. Gallas, Phys. Rev. E 75, 055204(R) (2007).
- [31] R. Barrio, F. Blesa, and S. Serrano, Phys. Rev. Lett. 108, 214102 (2012).
- [32] R. Stoop, P. Benner, and Y. Uwate, Phys. Rev. Lett. 105, 074102 (2010).
- [33] M. J. Feigenbaum, J. Stat. Phys. 19, 25 (1978).
- [34] M. J. Feigenbaum, J. Stat. Phys. 21, 669 (1979).
- [35] S. P. Kuznetsov, A. P. Kuznetsov, and I. R. Sataev, J. Stat. Phys. 121, 697 (2005).
- [36] S. P. Kuznetzov and I. R. Sataev, Phys. Lett. A 162, 236 (1992).
- [37] U. Feudel, C. Grebogi, B. R. Hunt, and J. A. Yorke, Phys. Rev. E 54, 71 (1996).
- [38] L. C. Martins and J. A. C. Gallas, Int. J. Bifurcation Chaos Appl. Sci. Eng. 18, 1705 (2008).
- [39] U. Feudel and C. Grebogi, Phys. Rev. Lett. 91, 134102 (2003).
- [40] P. C. Rech, M. W. Beims, and J. A. C. Gallas, Phys. Rev. E 71, 017202 (2005).

- [41] M. de Freitas, R. Viana, and C. Grebogi, Nonlinear Dyn. 37, 207 (2004).
- [42] U. Feudel, Int. J. Bifurcation Chaos Appl. Sci. Eng. 18, 1607 (2008).
- [43] A. B. Zisook, Phys. Rev. A 24, 1640 (1981).
- [44] G. R. W. Quispel, Phys. Rev. A 31, 3924 (1985).
- [45] C. Chen, G. Györgyi, and G. Schmidt, Phys. Rev. A 34, 2568 (1986).
- [46] J.-M. Yuan, M. Tung, D. H. Feng, and L. M. Narducci, Phys. Rev. A 28, 1662 (1983).
- [47] K. Satoh and T. Aihara, J. Phys. Soc. Jpn. 59, 1184 (1990).
- [48] A. P. Kuznetsov, I. R. Sataev, and J. V. Sedova, Reg. Chaot. Dynamics 13, 9 (2008).
- [49] M. Hénon, Commun. Math. Phys. 50, 69 (1976).
- [50] A. Arneodo, P. Coullet, C. Tresser, A. Libchaber, J. Maurer, and D. d'Humières, Physica D 6, 385 (1983).
- [51] Y. A. Kuznetsov and V. V. Levitin, CONTENT: A Multiplatform Environment for Analyzing Dynamical Systems, Dynamical Systems Laboratory, Centrum voor Wiskunde en Informatica, Amsterdam (1997), available at http://www.math.uu.nl/people/kuznet/CONTENT/
- [52] D. V. Savin, A. V. Savin, A. P. Kuznetsov, S. P. Kuznetsov, and U. Feudel, Dynam. Syst. 27, 117 (2012).
- [53] L. E. Reichl, *The Transition to Chaos in Conservative Classi*cal Systems: Quantum Manifestations, Institute for Nonlinear Science (Springer, New York, 1992).
- [54] A. P. Kuznetsov, S. P. Kuznetsov, I. R. Sataev, and L. O. Chua, Int. J. Bifurcation Chaos Appl. Sci. Eng. 3, 943 (1993).